

Replacement Instruction Booklet

BRK 600 Series Alarm with Twist-fit Base

Scan for More Information



safelincs.co.uk/replace-brk

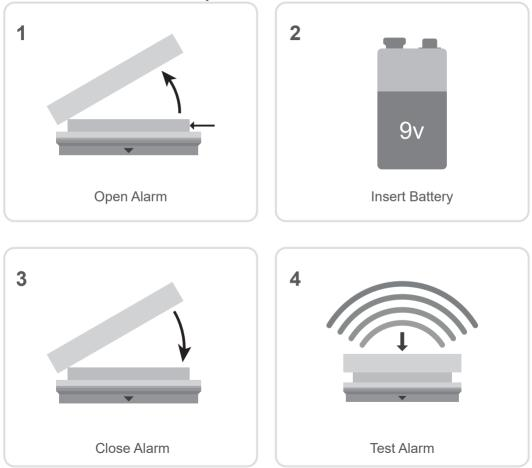
ATTENTION:

Replace all alarms in the system together to maintain optimum system operation; failing to do so may compromise interlink performance.

DOC 1586 - V4.0

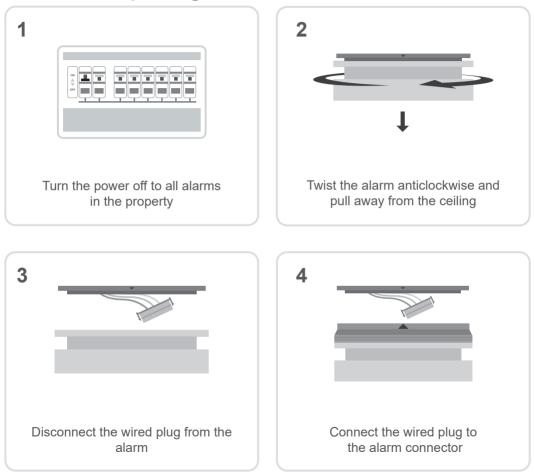
Important!

The included 9V battery must be inserted before installing the alarm. Follow the instructions below to fit the better: instructions below to fit the battery:



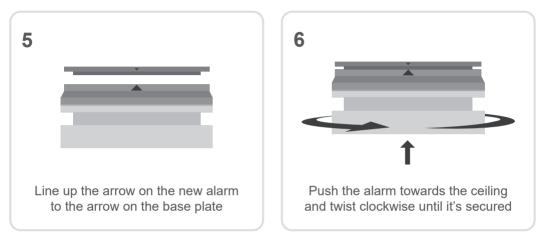


Twist Fit - Replacing Your Alarm





Twist Fit - Replacing Your Alarm



ATTENTION:

Replace all alarms in the system together to maintain optimum system operation; failing to do so may compromise interlink performance.